RHEEM® WATER HEATER BOOSTER™ IS LOADED WITH ADVANTAGES:

ENJOY MORE HOT WATER

The Water Heater Booster adds up to 45%* capacity to water heater tanks, increasing the amount of deliverable hot water. Homeowners can now enjoy hot showers, longer.

SAVE SPACE

The booster attaches to an existing tank or can be mounted nearby on the wall. It will give a 50-gal. tank the capacity of an 80-gal. tank, without taking up more space.

SAVE MONEY

The vacation mode feature allows homeowners to switch off power to the tank when away, saving money on water heating when it isn't needed.

SAVE TIME

Installation is a one-trade install and takes as little as 45 minutes, as opposed to new, larger tank installations.

Product Specifications

kW	Amps	Volts	Recommended Breaker Size	Width (Inches)	Height (Inches)	Depth (Inches)	Phase	Water Connections: Inlet (Inches)
7.2	30	240	1 x 30 AMP Double Pole	12-5/8	8-1/4	3-5/8	Single	3/4 FNPT, Outlet: 3/4 MNPT

- Low lead certified to ANSI/NSF 372 by WQA
- Field replaceable element
- ETL listed to UL 499/CSA

NEARLY DOUBLE THE







Visit Rheem.com/WaterHeaterBooster today or call 1-800-374-8806.

The Rheem® Water Heater Booster™

^{*} According to testing by an independent test agency, this product can increase hot water delivery by as much as 45% when tested to deliver hot water to a 1.5 GPM shower.

INCREASE DELIVERABLE HOT WATER

45%

The Rheem® Water Heater Booster™ is a new option to help homeowners meet their hot water needs quickly and simply.

Its unique technology, makes it easy to add capacity to any gas or electric tank. It's a smart way to deliver up to 45% more hot water* when the tank alone can't keep up with the demand—all without replacing the entire hot water system.

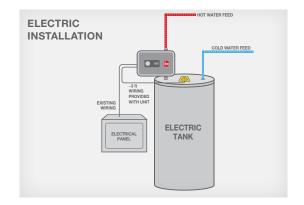
Results by independent testing agency show that a shower could run for nearly twice as long with a Water Heater Booster than just a tank alone.

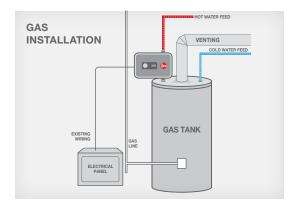
KEY FEATURES

- Vacation Mode: Works with electric tanks to power off the tank when away on vacation
- Eco Mode: Works with electric tanks to conserve energy by turning the tank on and off on a set schedule
- Activation Temperature: Set inlet temperature at which the Water Heater Booster™ activates
- Freeze Protect: Works with electric tanks to automatically power on the tank if the Water Heater Booster inlet thermistor senses that the tank outlet has dropped below 60°F
- Max Temperature: Set the maximum temperature that the Water Heater Booster will heat up to

HOW IT WORKS:

Booster installs directly to the hot water outlet of a tank, senses the outlet temperature and starts heating water when the tank's outlet temp drops below the booster's set activation point



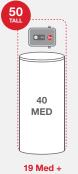


SIZING IMPACT

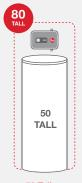


30 Short +
Water Heater Booster
= 40 Med

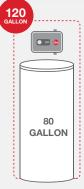
Performance



19 Med +
Water Heater Booster
= 50 Tall
Performance



50 Tall +
Water Heater Booster
= 80 Tall
Performance



80 Gallon +
Water Heater Booster
= 120 Gallon
Performance